## 2010-2011 GMT Reports for District (or Undistricted) District 9 NW

0

-10

-20

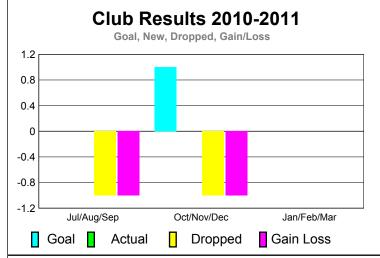
-30 -40

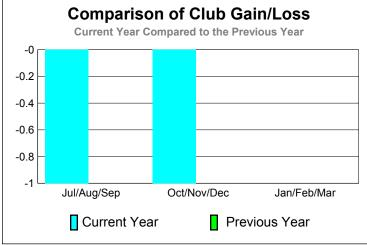
Jul/Aug/Sep

Current Year




	<u>Club</u> Results 2010-2011				<u>Clubs</u> 2009-2010
Month	New Club Goal	Actual New <u>Clubs</u>	Actual Dropped <u>Clubs</u>	Gain/ Loss of <u>Clubs</u>	Gain/ Loss of <u>Clubs</u>
Jul/Aug/Sep	0	0	-1	-1	0
Oct/Nov/Dec	1	0	-1	-1	0
Jan/Feb/Mar	0	0	0	0	0
Totals	1	0	-2	-2	0

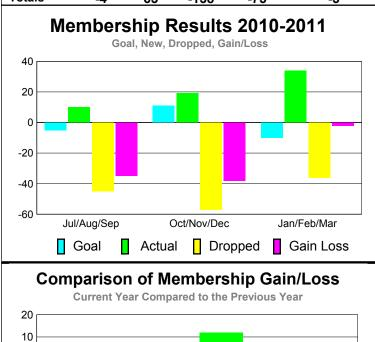




## YTD Status Quo Clubs 2010-2011



### MEMBERSHIP **Membership** Results <u>Membership</u> 2010-2011 2009-2010 Actual Gain/ Net **Actual** Gain/ Memb New Dropped Loss of Loss of Month **Memb** Goal Memb Memb Memb Jul/Aug/Sep -5 -45 -35 -15 10 Oct/Nov/Dec 11 19 -57 -38 12 Jan/Feb/Mar -10 34 -36 -2 -2 Totals 63 -138 -75 -5



# **Gender Comparison 2010-2011**

Oct/Nov/Dec

Jan/Feb/Mar

Previous Year

